### INDEX

### 2556 FL 1993



SECTION	DESCRIPTION	PAGE
1	COVERINGS ( Vinyls, Fabrics, Carpet, Laminates, Gelcoat)	2
2	HULL HARDWARE (Portholes, Air Louvers, Swim Platforms, Fittings, Etc.)	3
3	DECK HARDWARE (Cleats, Deck Hatches, Rail Systems)	5
4	INTERIOR HARDWARE ( Miscellaneous)	10
5	UPHOLSTERY (Cushions, Panels, Skins, Related Hardware)	11
6	TAPES AND LABELS (Diecuts, Logos, Stripes)	14
7	WINDSHIELD ( And Related Parts)	15
8	ELECTRICAL (Swirches, Gauges, Dash Assemblies, Panels, Lights Radio Gear, Etc.)	16
9	CANVAS ( And Related Parts)	18
10	ENGINE ACCESSORIES  (Steering System, Fuel System, Cables, Shifters, Props, and Related Parts)	20
11	MODULES ( Doors, Misc. Wood Components, Etc.)	26
12	PLUMBING AND FIXTURES (Hoses, Pumps, Thru-Hulls, and Related Parts)	29
13	FACTORY INSTALLED OPTIONS	32
16	MANUALS	35

# DECK HARDWARE SECTION 3



2556	FL 1993	SECTION 3	CAR PAR	
50000000000		S. DE DESCRIPTION	U/M	QTY.
TTE		PART DESCRIPTION	Driva	~
NO.				
	11764	BOW RAIL ASSEMBLY	TC A	1
1	11764 -A	BOW RAIL - FL	EA	1
2	11764-B	FWD STANCHION	EA	2
3	11764-C	MID STANCHION	EA EA	2 2 2
4	11764-D	AFT STANCHION	EA EA	1
*	11790	HEEL BOW RAIL-2560FL	EA EA	6
5	50108	60 DEG RAIL TEE R & L NH UN48		8
6	50106	60 DEG ROUND BASE NH UN48	EA	0
		LADDER ASSEMBLY	TA	1
*	6996	TRNSM PLTFRM LADDER-CM/CD	EA	1
*	9613	15" LADDER STEP MIN72	EA	2
7	53556	LADDER C/BW/PVC STEP	EA	
*	7990	1/4-28 X 3/16 SET SCRW SS	C	1
8	12896	90 DEG RECT BASE 1" SS	EA	4
*	31176	C/B RAIL ASSY-FL	ST	l
9	31176-A	COMMAND BRIDGE RAIL, PORT AFT	EA	1
10	31176-B	RAIL STANCHION	EA	1
		COMMAND BRIDGE RAILS		
*	54095	RAIL C/B 1993	EA	1
11	50109	90 DEG RAIL TEE NH UN48	EA	1
12	50101	90 DEG REC BASE NH UN48	EA	1
*	11797	SUPPORT-C/B DASH-2560FL	EA	1
*	50107	60 DEG REC BASE NH UN 48	EA	1
13	11798	GRAB RAIL-PORT C/B FWD-FL	EA	1
14	11772	LOWER C/B RAIL-FL	EA	1
15	50103	60 DEG HAND RAIL END NH	EA	7
16	50102	60 DEG HAND RAIL CENTER NH	EA	5
10	30102	MISC RAIL ASSEMBLIES		
*	8494	RECT BASE-30 DEG UN48	EA	1
*	50101	90 DEG REC BASE NH UN48	EA	1
-	5	3 4		<u>-</u>
	6	6 5  ADDITIONAL DRAWINGS ON FOLLOWING PA	<b>AGE</b>	
d		WANTITOLIVE ANY HILLION OLLI OFFICE HELD IN		

# HULL HARDWARE SECTION 2



ITE NO		PART DESCRIPTION	U/M	QTY.
		HULL BASIC HARDWARE		
*	4082	1" ACOUSTICAL FOAM UN100SF RL	LF	8
*	4354	2" WIDE ALUM TAPE UN24-216'/RL	RL	1
		HULL EXT HARDWARE	I.C.	1
1	7502	TRIM TAB 12X12 W/3" FIN	ST	1
2	4456	1/2" X 3 7/16" BOW EYE (RLED) UN100	EA	3
3	50993	GARBOARD DRAIN FLANGE	EA	1
4	50994	GARBOARD DRAIN PLUG	EA	1
*	2402	8 X 1 PFH SILICON BRONZE	EA	2
*	1375	OPENING PORT WHITE 4X14	EA	2
5	14335	GRAB RAIL - SMALL	EA	1
		SWIM STEP/PLATFORM		_
6	6996	TRNSM PLTFRM LADDER	EA	1
7	9613	15" LADDER STEP	EA	2
8	K-5168	BUMPER	EA	4
9	2353	PIVOT BRACKET	EA	4
10	9225	GUNNEL END CAP PORT	EA	1
11	9226	GUNNEL END CAP STBD	EA	1
*	50594	ETCH GUNWALE 12' NARROW	EA	1
*	52174	GUNNEL RUBBER DREAM WHITE	FT	12
*	12293	1" GRAY NYLON WEBBING	YD	1
12	11810	BRACE-29.25" SWIM PLATFORM	EA	2
*	10406	SWIM STEP PLATFORM	EA	1
*	53827	SWIM STEP WARNING LABEL	EA	1

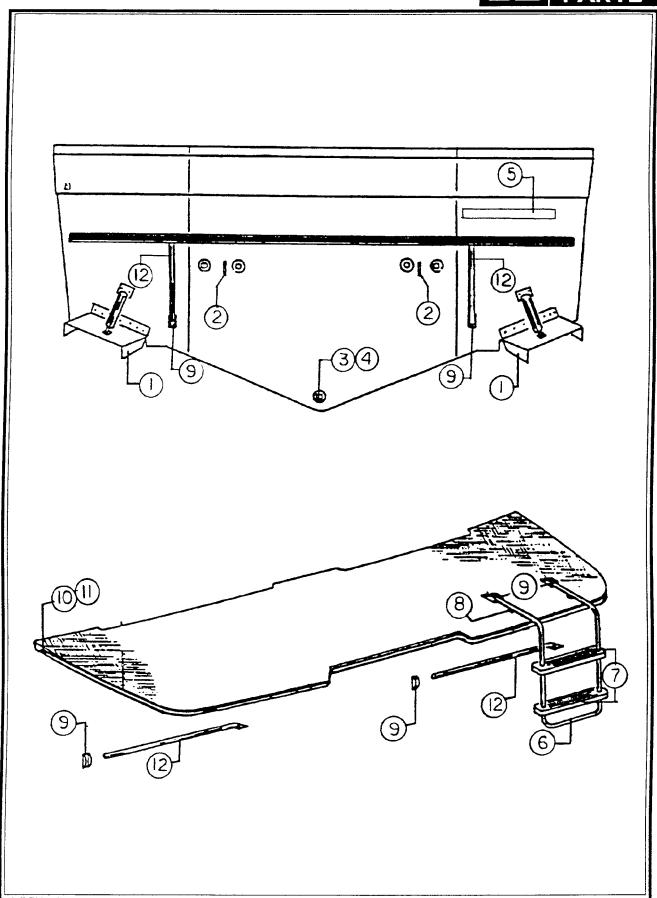
\* NOT SHOWN

port light Screens Black = 1376A White = 1375A

DRAWING ON FOLLOWING PAGE

# HULL HARDWARE SECTION 2





### DECK HARDWARE SECTION 3



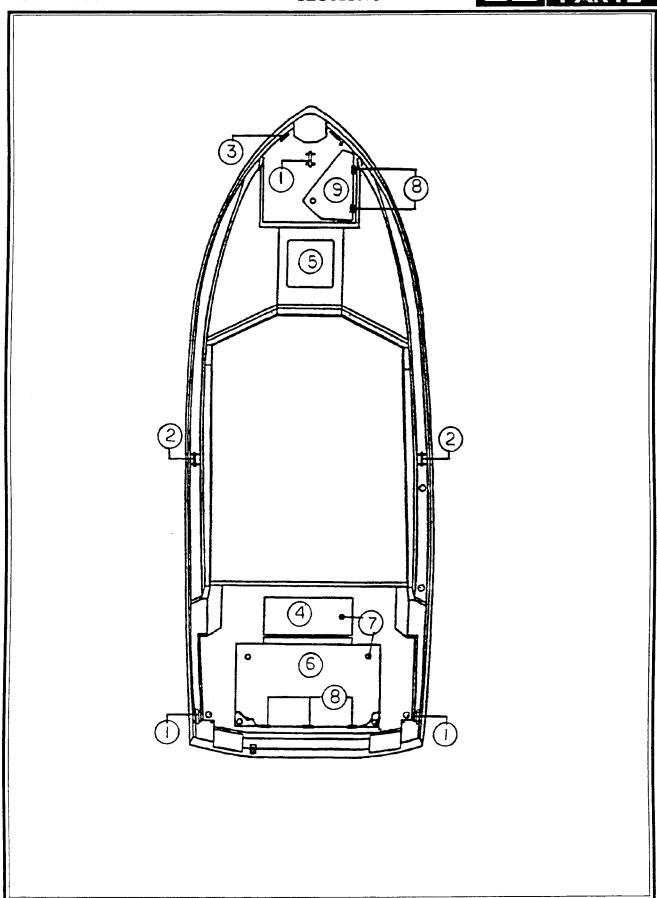
000000000000000000000000000000000000000				
ITEM		PART DESCRIPTION	U/M	QTY.
NO.	NUMBER			
		DECK HARDWARE		
1 77	769	CLEAT 10" 4-HOLE YACHT UN10	EA	3
2 78	321	CLEAT 8" 4-HOLE CHROME UN25	EA	2
3 78	314	CHROME CHOCK UN50	PR	1
4 83	3457	FISHWELL HATCH	EA	1
5 25	554	BLACK PLEX HATCH W/RING	EA	1
6 83	458	ENGINE HATCH	EA	1
7 30	31	ENG HATCH CVR LIFT HANDLE	EA	4
8 14	77	HINGE	EA	5
* 52	179	UTILITY BOX	EA	1
* 52	.077	FISH WELL HANDLES	EA	1
* 53	664	DECK PLATE-6" DREAM WHITE	EA	1
9 83	459	ROPE LOCKER HATCH	EA	1
* 11	.726	GAS SPRING F/HATCH ASSIST (55#)	EA	2
* 11	.889	HATCH ASSIST BASE STUD MT	EA	2
* 11	888	STBD HATCH ASSIST BRACKET	EA	1
* 11	887	PORT HATCH ASSIST BRACKET	EA	1
* 32	627	5/8" OD X 17/64" ID X 1/2" SPACER	EA	12
* 25	52	CHROME FENDOR HOOK	EA	2
* 28	16-1	CHROME EYE STRAP	EA	2
* 23	57	#8 JACK CHAIN UN50	FT	4
* 51	733	CURTAIN TRACK COVER	EA	1
* 75	28	EDGE 13/16" 12' UN480 410220	FT	2
* 539	999	TRIM, BULKHEAD (BLACK)	EA	1
		COMMAND BRIDGE HARDWARE		
* 193	37	EDGE 7/16" SCR 12' UN144 360515	FT	6
* 733	34-A	ALUM CUPHOLDER-ANODIZED	EA	2
* 124	461-A	TWIN TRUMPET HORNS ELEC SS	EA	1
* 237	79	J-TRACK 1-1/8" 12' UN144	FT	4
* 704	1	BOOT VINYL BLACK UN50	EA	1
* 188	30	GUTTER W/LIP 12' UN144 360390	FT	30
* 115	503	WIRE COVER-BLACK	EA	1
* 540	000	SPEAKER COVER, STBD BLACK	EA	1
* 540	001	SPEAKER COVER, PORT BLACK	EA	1
* 541	124	SPEAKER TRIM, PORT BLACK	EA	1
* 54	125	SPEAKER TRIM, STBD BLACK	EA	1
		GUNNEL		
* 505	597	ETCH GUNWALE 10'WIDE	EA	5
* 505	598	ETCH GUNWALE 12'WIDE	EA	1
	143	3/4" GUNNEL RUBBER DREAM WHITE	FT	65
	236	SNAP CAP-PUTTY	EA	2
* 131	169	COUNTERSINK WASHER - CLEAR	EA	2

\* NOT SHOWN

DRAWING ON FOLLOWING PAGE

# DECK HARDWARE SECTION 3

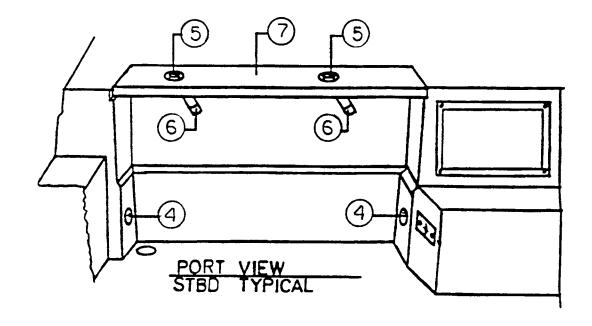


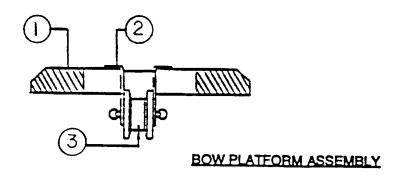


# DECK HARDWARE SECTION 3



ITE NO		PART DESCRIPTION	U/M	QTY.
1	53199	BOW PLATFORM BOW PLATFORM	EA	1
2	7815	S.S. ROLLER SUPPORT MNT	EA	2
*	1602	1/4-20 X 2 1/2 PRH SS	EA	6
3	54546	NYLON ROLL W/PIN F/YACHTS	EA	1
*	54378	GUARD, BOW PLAT	FT	3
*	316	BOW LITE MICRO MINI M50	EA	1
4	2026	CUP HOLDER BLACK-UN125	EA	6
5	9625	FISH ROD HLDR-STNLSS BLK 20	EA	4
6	12675	FISH POLE HOLDER END CAP-GRAY	EA	4
*	36180-S	SIDE STEP CHANNEL STBD	EA	1
7	36180-P	SIDE STEP CHANNEL PORT	EA	1





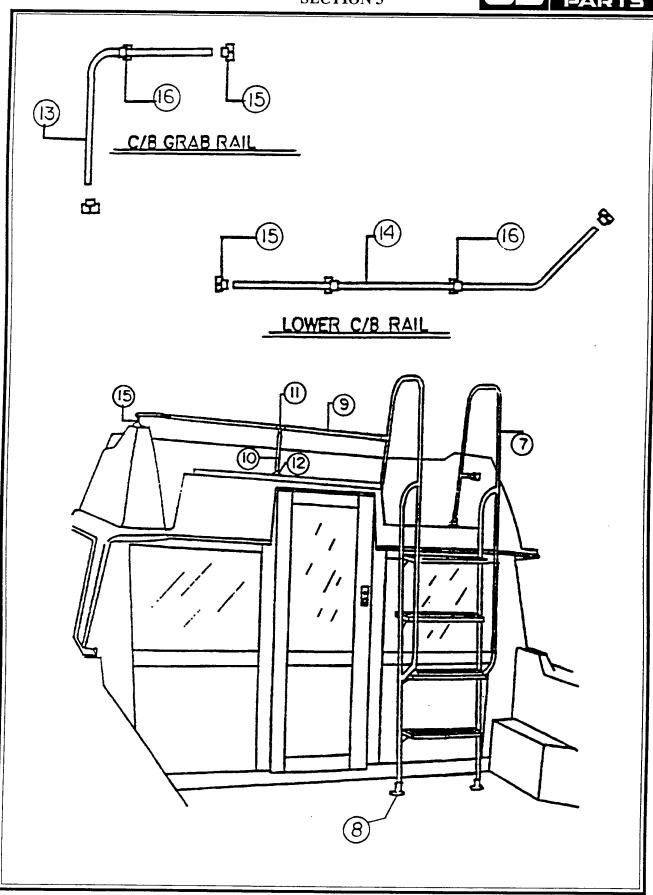
### DECK HARDWARE SECTION 3



2550	FL 1993	SECTION 3	LI PAR	رجي
	M PART	PART DESCRIPTION	U/M ·	OTY.
NO				
	11764	BOW RAIL ASSEMBLY		
1	11764 -A	BOW RAIL - FL	EA	1
2	11764-B	FWD STANCHION	EA	
3	11764-C	MID STANCHION	EA	2 2
4	11764-D	AFT STANCHION	EA	2
*	11790	HEEL BOW RAIL-2560FL	EA	1
5	50108	60 DEG RAIL TEE R & L NH UN48	EA	6
6	50106	60 DEG ROUND BASE NH UN48	EA	8
		LADDER ASSEMBLY		ĺ
*	6996	TRNSM PLTFRM LADDER-CM/CD	EA	1
*	9613	15" LADDER STEP MIN72	EA	2
7	53556	LADDER C/BW/PVC STEP	EA	1
*	7990	1/4-28 X 3/16 SET SCRW SS	С	1
8	12896	90 DEG RECT BASE 1" SS	EA	4
*	31176	C/B RAIL ASSY-FL	ST	1
9	31176-A	COMMAND BRIDGE RAIL, PORT AFT	EA	1
10	31176-B	RAIL STANCHION	EA	1
		COMMAND BRIDGE RAILS		1
*	54095	RAIL C/B 1993	EA	1
11	50109	90 DEG RAIL TEE NH UN48	EA	1
12	50101	90 DEG REC BASE NH UN48	EA	1
*	11797	SUPPORT-C/B DASH-2560FL	EA	1
*	50107	60 DEG REC BASE NH UN 48	EA	1
13	11798	GRAB RAIL-PORT C/B FWD-FL	EA	1
14	11772	LOWER C/B RAIL-FL	EA	1
15	50103	60 DEG HAND RAIL END NH	EA	7
16	50102	60 DEG HAND RAIL CENTER NH	EA	5
		MISC RAIL ASSEMBLIES		
*	8494	RECT BASE-30 DEG UN48	EA	1
*	50101	90 DEG REC BASE NH UN48	EA	1
	(5)	(a) (b) (c) (c) (c) (c) (c) (c) (c) (c) (c) (c		
		ADDITIONAL DRAWINGS ON FOLLOWING PAGE	E	

### DECK HARDWARE SECTION 3





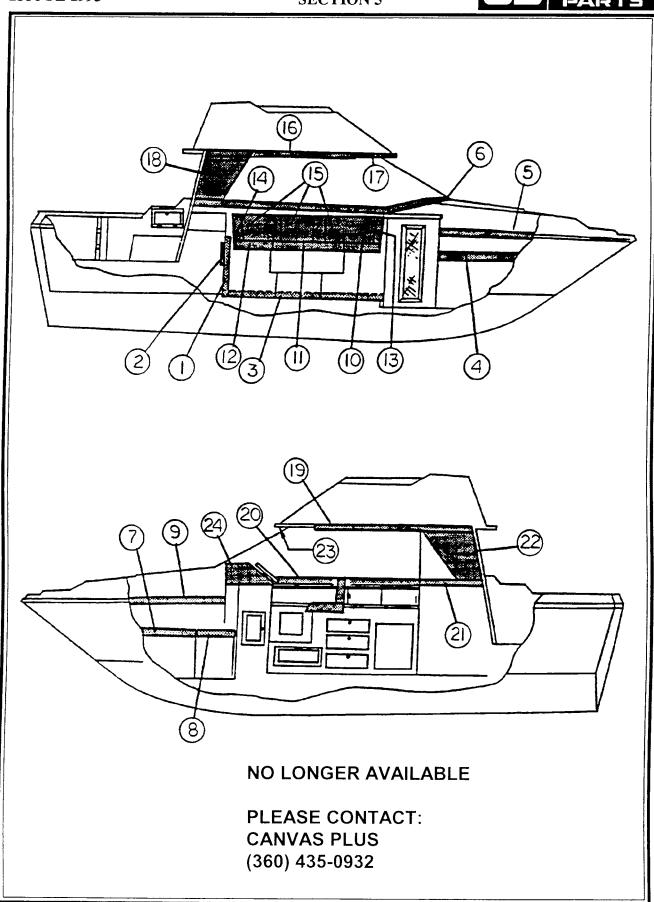
# INTERIOR HARDWARE SECTION 4



ITE NO.	EM PART NUMBER	PART DESCRIPTION	U/M	QTY.
		HULL INT ASSY HARDWARE		
*	12016	FLARE-UP SHIELD-FL	EA	1
*	11570	WIPER MOTOR COVER-INJ MLD 87 UN55	EA	1
*	13154	ALCOHOL ELECTRIC STOVE W/WOOD TOP	EA	1
*	1787	REFRIGERATOR	EA	1
*	36000	STRESS RELIEF FITTING UN100	EA	1
*	36192	LOCK NUT F/36000 UN100	EA	1
*	332	HINGE 1/2 BUTTFLY	EA	1
*	35842	RECESSED TOILET PAPER HOLDER	EA	1
*	35948	GUTTER TRIM VINYL	FT	14
*	#W1323-35	CLOSET POLE SOCKETS-MIN500	ST	1
		TABLE ASSEMBLY		
*	81400	DINETTE TABLE ASSY	EA	1
*	50043	5/8" LAM PLY-BLUE NEBULA	SF	5
*	12385	UPPER SEA RAIL-TEAK	$F\Gamma$	8
*	39730	TABLE BASE W/STUD	EA	1
*	39729	30" TABLE LEG W/THREADS & FLANGE	EA	1
*	13156	ROUND TABLE SUPPORT UN30	EA	1
*	11771	SUPPORT-DECK TO TABLE-FL	EA	1
*	1199 #1	HOOK DOOR SHORT M 50	EA	2



		SECTION 3		511
NO	EM PART NUMBER	PART DESCRIPTION	U/M	QT
		AFT BERTH ASSY		
1	83462	AFT BERTH ENTRY PAD	EA	1
2	83463	AFT BERTH POUCH	EA	1
*	83463-1	AFT BERTH POUCH SKIN	EA	1
3	83464	AFT BERTH MATTRESS	EA	1
*	83464-1	AFT BERTH MATTRESS SKIN	EA	1
*	83465	AFT BERTH FILLER MATTRESS	EA	1
*	83465-1	AFT BERTH FILLER MATTRESS SKIN	EA	1
		V-BERTH/BOW UPH ASSY	LA	1
4	83466	PORT V-BERTH CUSHION	EA	1
*	83466-1	PORT V-BERTH CUSHION SKIN	EA	1
5	83467	PORT V-BERTH BOLSTER PAD	EA	1
6	83468	V-BERTH HEADER PAD	EA EA	
7	83469	STBD V-BERTH CUSHION, FWD		1
*	83469-1		EA	1
8		STBD V-BERTH CUSHION SKIN	EA	1
ð ∗	83470	STBD V-BERTH CUSHION, AFT	EA	1
	83470-1	STBD V-BERTH CUSHION, AFT SKIN	EA	1
9	83471	V-BERTH BOLSTER PAD, STBD	EA	1
		CABIN LOUNGE/SETTE ASSYS		
10	83472	DINETTE SEAT CUSHION, FWD	EA	1
*	83472-1	DINETTE SEAT CUSHION SKIN	EA	1
11	83473	DINETTE SEAT CUSHION, MID	EA	1
*	83473-1	DINETTE SEAT CUSHION SKIN	EA	1
12	83474	DINETTE SEAT CUSHION, AFT	EA	1
*	83474-1	DINETTE SEAT CUSHION SKIN	EA	1
13	83475	DINETTE SEAT BACK CUSHION, FWD/AFT/OUTBE		7
*	83475-1	DINEETE SEAT BACK CUSHION SKIN	EA	7
*	83476	DINETTE FILLER CUSHION	EA	1
*	83476-1	DINETTE FILLER CUSHION SKIN	EA	1
16	83477	DINETTE VALANCE PAD, PORT	EA	1
17	83478	WINDSHIELD VISOR PAD	EA	1
18	83479	DINETTE TRAIL PAD, PORT	EA	
*	83480	FWD VALANCE PAD (BOTTOM OF WNDSH)		1
	83481	·	EA	1
*		HELM SEAT COMPLETE ASSEMBLY		_
*	83482	HELM SEAT BACK	EA	1
	83482-1	HELM SEAT BACK, SKIN	EA	1
*	83483	HELM SEAT CUSHION	EA	1
*	83483-1	HELM SEAT CUSHION SKIN	EA	1
*	35496	359 BASS HINGE W/REVERSE BEND	PR	1
19	83484	STBD VALANCE PAD	EA	1
20	83485	STBD TRAIL PAD	EA	1
21	83486	HEAD TRAIL PAD	EA	1
22	83488	HEAD WING PAD	EA	1
*	83487	HEAD LOWER PAD	EA	1
23	83497	BRIDGE VISOR	EA	1
24	83489	LOWER HELM DASH PAD	EA	1
k	NOT SHOWN	NO LONGER AVAILABLE		
		PLEASE CONTACT:		
		CANVAS PLUS		
		(360) 435-0932		
evis	ED.	(555) 155 5552	TIDI ICHEN	. 10 1 4





NO:   NUMBER     SA490				
1   83491   C/B SEAT BACK		PART DESCRIPTION	U/M QT	Ÿ.
1   83491   C/B SEAT BACK	83490	C/R SEAT ASSV		<u> </u>
* 83491-1	<b>3</b>		ΕA	1
2 83492	<b>1</b>			
* 83492-1	E 1			
S.59-21   C.B. SEAT   C.B. S				
* K-5168 BUMPER EA 2  * 1132 TAKE APART HINGE EA 2  * 1199 #1 SHORT HOOK EA 1  83493 C/B HELM SEAT COMPLETE ASSY  4 83494 C/B HELM SEAT BACK EA 1  5 83495 C/B HELM SEAT BACK EA 1  5 83495-1 C/B HELM SEAT CUSHION EA 1  6 31745 BRACKET-CAST ALUM SEAT EA 2  * K-5168 BUMPER EA 2  * 334 FLAT HINGE, 3/4" EA 1  5 53105-B STBD SIDE EA 1  5 53105-B STBD SIDE EA 1  5 53105-C PORT BULKHEAD EA 1  5 53105-C PORT BULKHEAD EA 1  5 53105-F SHOWER DOOR CURTAIN EA 1  5 53105-F SHOWER WINDOW CURTAIN EA 1  5 53105-G SHOWER WINDOW CURTAIN EA 1  5 53105-J STBD V-BERTH EA 1  5 53105-J STBD V-BERTH EA 1  5 53105-P CABIN THROW PILLOW ASSY FL92 EA 1  5 53105-P CABIN THROW PILLOW ASSY FL92  * 53105-P CABIN THROW PILLOW ASSY FL92  * 11536 L-BEANC CURTAIN-PILLOW ASSY FL92  * 11537 CURTAIN PILLOW ASSY FL92  * 11538 END STOP-CURTAIN EA 1  * 11537 CURTAIN NYLON WHEEL CARRY EA 90  * NOT SHOWN	03432-1			
* 1132				
* 1199 #1 SHORT HOOK EA 1  83493 C/B HELM SEAT COMPLETE ASSY  4 83494 C/B HELM SEAT BACK EA 1  5 83495 C/B HELM SEAT BACK SKIN EA 1  5 83495 C/B HELM SEAT CUSHION EA 1  6 31745 BRACKET-CAST ALUM SEAT EA 2  * K-5168 BUMPER EA 2  * 334 FLAT HINGE, 3/4" EA 1  5 33105 BOAT INT. CURTAIN/PILLOW ASSY'S EA 1  * 53105-B STBD SIDE EA 1  * 53105-C PORT BULKHEAD EA 1  * 53105-C PORT BULKHEAD EA 1  * 53105-F SHOWER DOOR CURTAIN EA 1  * 53105-F SHOWER WINDOW CURTAIN EA 1  * 53105-G SHOWER WINDOW CURTAIN EA 1  * 53105-J AFT BERTH EA 1  * 53105-P CABIN THROW PILLOW ASSY FL92  * 11536 I-BEAM CURTNINK600 MIN SHIP FT 28  * 11538 END STOP-CURTAIN NEA 1  * 11538 END STOP-CURTAIN NEA 2  * 11538 END STOP-CURTAIN NEA 1  * 11538 END STOP-CURTAIN NEA 2  * 11539 CELLING BRACKET-CURTAIN EA 12  * 11537 CURTAIN NYLON WHEEL CARRY EA 90	K-5100			
83493   C/B HELM SEAT COMPLETE ASSY   4 83494   C/B HELM SEAT BACK   EA	1152			
4 83494	[] 1199 #1		EA 1	l
* 83494-1  5 83495  C/B HELM SEAT BACK SKIN  EA  1  5 83495  C/B HELM SEAT CUSHION  EA  1  6 31745  BRACKET-CAST ALUM SEAT  EA  2  * K-5168  BUMPER  EA  2  * S3105  BOAT INT. CURTAIN/PILLOW ASSY'S  EA  1  * 53105-B  STBD SIDE  EA  1  * 53105-C  PORT BULKHEAD  EA  1  * 53105-D  STBD BUKHEAD  EA  1  * 53105-F  SHOWER DOOR CURTAIN  EA  1  * 53105-F  SHOWER WINDOW CURTAIN  EA  1  * 53105-H  PORT V-BERTH  EA  1  * 53105-J  AFT BERTH  EA  1  * 53105-P  CABIN THROW PILLOW  EA  2  * 11539  CEILING BRACKET-CAST ALUM SEAT  EA  1  * NOT SHOWN   A  * NOT SHOWN   EA  1  * O'B HELM SEAT BACK SKIN  EA  1  EA  1  EA  1  EA  1  * 1  * 53105-1  * EA  1  * 53105-1  * S1105-1  * S11	l i			
5 83495	F	C/B HELM SEAT BACK	<b>EA</b> 1	1
5 83495	* 83494-1	C/B HELM SEAT BACK SKIN	<b>EA</b> 1	. 1
* 83495-1	5 83495			
6 31745 BRACKET-CAST ALUM SEAT EA 2  * K-5168 BUMPER EA 2  * 334 FLAT HINGE, 3/4" EA 1  * 53105 BOAT INT. CURTAIN/PILLOW ASSY'S EA 1  * 53105-A PORT SIDE EA 1  * 53105-B STBD SIDE EA 1  * 53105-C PORT BULKHEAD EA 1  * 53105-D STBD BULKHEAD EA 1  * 53105-E ENTRY DOOR EA 1  * 53105-F SHOWER DOOR CURTAIN EA 1  * 53105-G SHOWER WINDOW CURTAIN EA 1  * 53105-H PORT V-BERTH EA 1  * 53105-J STBD V-BERTH EA 1  * 53105-J AFT BERTH EA 1  * 53105-J AFT BERTH EA 1  * 53105-P CABIN THROW PILLOW EA 2  * 50632 INTERIOR CURTAINS/PILLOW ASSY FL92 EA 1  * 11536 I-BEAM CURTN.TRK600 MIN SHIP FT 28  * 11539 CEILING BRACKET-CURTAIN EA 20  * 11537 CURTAIN NYLON WHEEL CARRY EA 90	* 83495-1			
* K-5168 BUMPER EA 2 * 334 FLAT HINGE, 3/4" EA 1 * 53105 BOAT INT. CURTAIN/PILLOW ASSY'S EA 1 * 53105-A PORT SIDE EA 1 * 53105-B STBD SIDE EA 1 * 53105-C PORT BULKHEAD EA 1 * 53105-D STBD BULKHEAD EA 1 * 53105-F SHOWER DOOR URTAIN EA 1 * 53105-G SHOWER WINDOW CURTAIN EA 1 * 53105-H PORT V-BERTH EA 1 * 53105-J STBD V-BERTH EA 1 * 53105-J AFT BERTH EA 1 * 53105-J AFT BERTH EA 1 * 53105-P CABIN THROW PILLOW ASSY FL92 EA 1 * 11536 I-BEAM CURTN.TRK600 MIN SHIP FT 28 * 11539 CEILING BRACKET-CURTAIN EA 20 * 11538 END STOP-CURTAIN-PLTD STL EA 90 * NOT SHOWN	6 31745	,		
* 334 FLAT HINGE, 3/4" EA 1 * 53105 BOAT INT. CURTAIN/PILLOW ASSY'S EA 1 * 53105-A PORT SIDE EA 1 * 53105-B STBD SIDE EA 1 * 53105-C PORT BULKHEAD EA 1 * 53105-D STBD BULKHEAD EA 1 * 53105-E ENTRY DOOR EA 1 * 53105-F SHOWER DOOR CURTAIN EA 1 * 53105-H PORT V-BERTH EA 1 * 53105-H PORT V-BERTH EA 1 * 53105-J AFT BERTH EA 1 * 53105-P CABIN THROW PILLOW EA 2 * 50632 INTERIOR CURTAINS/PILLOW ASSY FL92 EA 1 * 11536 I-BEAM CURTN-TRK600 MIN SHIP FT 28 * 11539 CEILING BRACKET-CURTAIN EA 20 * 11538 END STOP-CURTAIN-PILTD STL EA 12 * 11537 CURTAIN NYLON WHEEL CARRY EA 90	* K-5168			
* 53105 BOAT INT. CURTAIN/PILLOW ASSY'S EA 1 * 53105-A PORT SIDE EA 1 * 53105-B STED SIDE EA 1 * 53105-C PORT BULKHEAD EA 1 * 53105-E ENTRY DOOR EA 1 * 53105-F SHOWER DOOR CURTAIN EA 1 * 53105-G SHOWER WINDOW CURTAIN EA 1 * 53105-H PORT V-BERTH EA 1 * 53105-J AFT BERTH EA 1 * 53105-P CABIN THROW PILLOW EA 2 * 50632 INTERIOR CURTAINS/PILLOW ASSY FL92 EA 1 * 11536 I-BEAM CURTN TRK600 MIN SHIP FT 28 * 11539 CEILING BRACKET-CURTAIN EA 20 * 11538 END STOP-CURTAIN-PLTD STL EA 12 * 11537 CURTAIN NYLON WHEEL CARRY EA 90	1			
* 53105-A PORT SIDE	1			
* 53105-B STBD SIDE EA 1 * 53105-C PORT BULKHEAD EA 1 * 53105-D STBD BULKHEAD EA 1 * 53105-E ENTRY DOOR EA 1 * 53105-F SHOWER DOOR CURTAIN EA 1 * 53105-G SHOWER WINDOW CURTAIN EA 1 * 53105-H PORT V-BERTH EA 1 * 53105-J STBD V-BERTH EA 1 * 53105-J AFT BERTH EA 1 * 53105-P CABIN THROW PILLOW EA 2 * 50632 INTERIOR CURTAINS/PILLOW ASSY FL92 EA 1 * 11536 I-BEAM CURTN.TRK600 MIN SHIP FT 28 * 11539 CEILING BRACKET-CURTAIN EA 20 * 11538 END STOP-CURTAIN-PLITD STL EA 12 * 11537 CURTAIN NYLON WHEEL CARRY EA 90				- 1
* 53105-C PORT BULKHEAD EA 1 * 53105-D STBD BULKHEAD EA 1 * 53105-E ENTRY DOOR EA 1 * 53105-F SHOWER DOOR CURTAIN EA 1 * 53105-G SHOWER WINDOW CURTAIN EA 1 * 53105-H PORT V-BERTH EA 1 * 53105-J AFT BERTH EA 1 * 53105-P CABIN THROW PILLOW EA 2 * 50632 INTERIOR CURTAINS/PILLOW ASSY FL92 EA 1 * 11536 I-BEAM CURTN.TRK600 MIN SHIP FT 28 * 11539 CEILING BRACKET-CURTAIN EA 20 * 11538 END STOP-CURTAIN-PLTD STL EA 12 * 11537 CURTAIN NYLON WHEEL CARRY EA 90  * NOT SHOWN	ĺ .			- 1
* 53105-D STBD BULKHEAD EA 1 * 53105-E ENTRY DOOR EA 1 * 53105-F SHOWER DOOR CURTAIN EA 1 * 53105-G SHOWER WINDOW CURTAIN EA 1 * 53105-H PORT V-BERTH EA 1 * 53105-J AFT BERTH EA 1 * 53105-P CABIN THROW PILLOW EA 2 * 50632 INTERIOR CURTAINS/PILLOW ASSY FL92 EA 1 * 11536 I-BEAM CURTN.TRK600 MIN SHIP FT 28 * 11539 CEILING BRACKET-CURTAIN EA 20 * 11538 END STOP-CURTAIN-PLTD STL EA 12 * 11537 CURTAIN NYLON WHEEL CARRY EA 90  * NOT SHOWN				- 1
* 53105-E ENTRY DOOR  * 53105-F SHOWER DOOR CURTAIN  * 53105-G SHOWER WINDOW CURTAIN  * 53105-H PORT V-BERTH  * 53105-I STBD V-BERTH  * 53105-J AFT BERTH  * 53105-P CABIN THROW PILLOW  * 50632 INTERIOR CURTAINS/PILLOW ASSY FL92  * 11536 I-BEAM CURTN.TRK600 MIN SHIP  * 11539 CEILING BRACKET-CURTAIN  * 11538 END STOP-CURTAIN-PLTD STL  * 11537 CURTAIN NYLON WHEEL CARRY  * NOT SHOWN   A 1  * NOT SHOWN	Į.			
* 53105-F SHOWER DOOR CURTAIN EA 1 * 53105-G SHOWER WINDOW CURTAIN EA 1 * 53105-H PORT V-BERTH EA 1 * 53105-I STBD V-BERTH EA 1 * 53105-J AFT BERTH EA 1 * 53105-P CABIN THROW PILLOW EA 2 * 50632 INTERIOR CURTAINS/PILLOW ASSY FL92 EA 1 * 11536 I-BEAM CURTN.TRK600 MIN SHIP FT 28 * 11539 CEILING BRACKET-CURTAIN EA 20 * 11538 END STOP-CURTAIN-PLTD STL EA 12 * 11537 CURTAIN NYLON WHEEL CARRY EA 90  * NOT SHOWN	1			
* 53105-G SHOWER WINDOW CURTAIN EA 1 * 53105-H PORT V-BERTH EA 1 * 53105-I STBD V-BERTH EA 1 * 53105-J AFT BERTH EA 1 * 53105-P CABIN THROW PILLOW EA 2 * 50632 INTERIOR CURTAINS/PILLOW ASSY FL92 EA 1 * 11536 I-BEAM CURTN.TRK600 MIN SHIP FT 28 * 11539 CEILING BRACKET-CURTAIN EA 20 * 11538 END STOP-CURTAIN-PLTD STL EA 12 * 11537 CURTAIN NYLON WHEEL CARRY EA 90  * NOT SHOWN				
* 53105-H PORT V-BERTH EA 1  * 53105-I STBD V-BERTH EA 1  * 53105-J AFT BERTH EA 1  * 53105-P CABIN THROW PILLOW EA 2  * 50632 INTERIOR CURTAINS/PILLOW ASSY FL92 EA 1  * 11536 I-BEAM CURTN.TRK600 MIN SHIP FT 28  * 11539 CEILING BRACKET-CURTAIN EA 20  * 11538 END STOP-CURTAIN-PLTD STL EA 12  * 11537 CURTAIN NYLON WHEEL CARRY EA 90			EA 1	
* 53105-I STBD V-BERTH  * 53105-J AFT BERTH  * 53105-P CABIN THROW PILLOW  * 50632 INTERIOR CURTAINS/PILLOW ASSY FL92 EA 1  * 11536 I-BEAM CURTN.TRK600 MIN SHIP FT 28  * 11539 CEILING BRACKET-CURTAIN EA 20  * 11538 END STOP-CURTAIN-PLTD STL EA 12  * 11537 CURTAIN NYLON WHEEL CARRY EA 90  * NOT SHOWN	33103-0	SHOWER WINDOW CURTAIN	EA 1	
* 53105-J AFT BERTH  * 53105-P CABIN THROW PILLOW  * 50632 INTERIOR CURTAINS/PILLOW ASSY FL92 EA 1  * 11536 I-BEAM CURTN.TRK600 MIN SHIP FT 28  * 11539 CEILING BRACKET-CURTAIN EA 20  * 11538 END STOP-CURTAIN-PLTD STL EA 12  * 11537 CURTAIN NYLON WHEEL CARRY EA 90  * NOT SHOWN	* 53105-H	PORT V-BERTH	EA 1	
* 53105-J AFT BERTH  * 53105-P CABIN THROW PILLOW  * 50632 INTERIOR CURTAINS/PILLOW ASSY FL92 EA 1  * 11536 I-BEAM CURTN.TRK600 MIN SHIP FT 28  * 11539 CEILING BRACKET-CURTAIN EA 20  * 11538 END STOP-CURTAIN-PLTD STL EA 12  * 11537 CURTAIN NYLON WHEEL CARRY EA 90  * NOT SHOWN	* 53105-I	STBD V-BERTH	EA 1	l
* 53105-P CABIN THROW PILLOW  * 50632 INTERIOR CURTAINS/PILLOW ASSY FL92 EA 1  * 11536 I-BEAM CURTN.TRK600 MIN SHIP FT 28  * 11539 CEILING BRACKET-CURTAIN EA 20  * 11538 END STOP-CURTAIN-PLTD STL EA 12  * 11537 CURTAIN NYLON WHEEL CARRY EA 90  * NOT SHOWN	* 53105-J	AFT BERTH		
* 50632 INTERIOR CURTAINS/PILLOW ASSY FL92 EA 1 11536 I-BEAM CURTN.TRK600 MIN SHIP FT 28 11539 CEILING BRACKET-CURTAIN EA 20 11538 END STOP-CURTAIN-PLTD STL EA 12 11537 CURTAIN NYLON WHEEL CARRY EA 90  * NOT SHOWN	* 53105-P	CABIN THROW PILLOW		
* 11536 I-BEAM CURTN.TRK600 MIN SHIP FT 28 * 11539 CEILING BRACKET-CURTAIN EA 20 * 11538 END STOP-CURTAIN-PLTD STL EA 12 * 11537 CURTAIN NYLON WHEEL CARRY EA 90  * NOT SHOWN	* 50632			
* 11539 CEILING BRACKET-CURTAIN EA 20 * 11538 END STOP-CURTAIN-PLTD STL EA 12 * 11537 CURTAIN NYLON WHEEL CARRY EA 90  * NOT SHOWN				
* 11538 END STOP-CURTAIN-PLTD STL EA 12 * 11537 CURTAIN NYLON WHEEL CARRY EA 90  * NOT SHOWN				
* 11537 CURTAIN NYLON WHEEL CARRY EA 90  * NOT SHOWN				
* NOT SHOWN  2  1				
	11337	CURTAIN NYLON WHEEL CARRY	EA 90	ر
$\sim 1^{\circ}$	* NOT SHOWN		6	

### TAPES AND LABELS SECTION 6



	J FL 1993	SECTION 6	C PAF	عبد
ITI	EM PART	PART DESCRIPTION	E/M	QTY
NO			G, 1,12	×
		HULL INT LABELS		
*	636	TRIM TAB INS LABEL		,
*	3885-A	BATT INSTALLATION/COMPL LABEL	EA EA	1 1
*	OIL DEC	OIL DISCHARGE DECAL	EA EA	1
*	48034	USM SUBASSY QUALITY DECAL	EA	1
		HULL EXT TAPES & LABELS	LA	1
1	53590	CIERA WATERLINE TAPE	FT	60
2	53593	BAYLINER LOGO (CIERA)	EA	2
*	8033	MARINE CORE LABEL	EA	1
*	10848	NMMA/CG LABEL 2"DIAMETER	EA	1
3	53591	HULL TAPE	FT	60
*	35861	5 YEAR HULL STICKER	EA	1
*	50578	GELCOAT CLEAN UP TAPE	RL	1
*	11024	SLING LABEL UN5/PK	EA	4
		DECK TAPES & LABELS	DIX	7
4	53592	DECK TAPE	FT	60
*	51510	300 MAX. H.P. LABEL	EA	1
		C/B TAPES & LABELS	<b>L</b> /1	•
*	636	TRIM TAB INS LABEL	EA	1
*	736	MAX BRIDGE PER CAP #500	EA	1
*	6336	LABEL SEQUT. LIFT HULL	EA	2
5	53592	DECK STRIPE	FT	14
6	53595	2556 LOGO	EA	2
*	NOT SHOWN	5	3	



		SECTION /	نمس ا	<b>315</b>
ITI NO		PART DESCRIPTION	U/M	QTY.
		WINDSCREEN & FASTENERS		
*	11422-P	PORT WINDSCREEN-FL	EA	1
*	11422-S	STBD WINDSCREEN-FL	EA	1
*	11422-B	WINDSCREEN BRACE-FL N/C	EA	1
*	5819	RUBR GRMT F/KNOB M25000	EA	21
ŀ		WINDSHIELD SYSTEM	LA	21
*	35890	W/S SYS-FL 90 1/2	ST	1
	55070	WINDOW SCREEN ASSY	31	1
*	7005	SCREEN SPLINE .155	Time	15
*	928		FT	15
*	9412	SCRN 100X24 18X16.011	LF	6
	9412	1/16X3/8X200' 2-SIDE	FT	33
,	0100	BOTTOM BAR RAW MATERIAL		
1	9109	YACHT FRONT PANEL VINYL 70 DUR	FT	32
	53850	ROUND BUTYL	FT	32
2	5740	DEEP STAN-PRO FLOX SNG	FT	25
3	5741	SHALLOW STAN PRO FLOX SNG	FT	9
4	5743	AMESBURY PILE	FT	7
5	5744	SLIDER KNOB ASSY.	EA	4
6	5745	SLIDER LOCK ASSY	EA	2
7	35890-01	CENTER PANEL GLASS-CLEAR	EA	1
8	35890-02	PORT & STBD FRONT PANEL GLASS	EA	2
9	8591-3	P&S FWD WING GLASS-FL	EA	2
10	8591-4	P&S AFT WING GLASS-CM	EA	$\frac{2}{2}$
*	8462	.194X.625X.125 BLK WASHER	EA EA	
*	8462			22
*	5819	.194X.625X.125 BLK WASHER	EA	4
*	5744-R	RUBR GRMT F/KNOB M25000	EA	4
	J/44-R	9/16" O-RING	EA	4
	5	4 HILL 2 0 9 9 0 0 1 1 1 1 1 1 1 1 1 1 1 1 1 1 1	3	
		3		

# ELECTRICAL SECTION 8

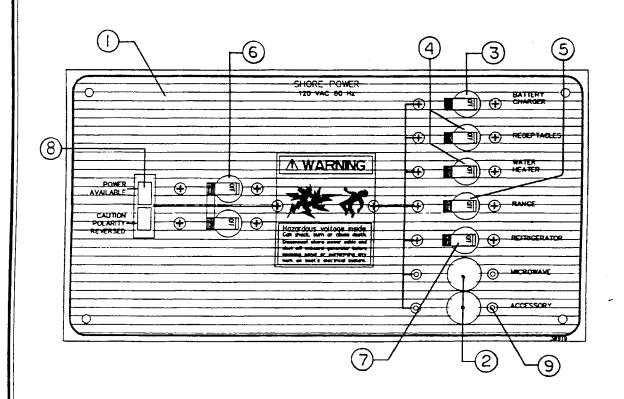


ITE NO.	M PART NUMBER	PART DESCRIPTION	U/M	QTY.
*	A50135	PANEL ASSY, MACERATOR	EA	1
*	10894	SWITCH SPST-OFF(ON) (HORN)	EA	2
*	50135	PANEL BLANK, MACERATOR	EA	1
	00255	INTERIOR LIGHTS	LA	1
*	39753	4" SURF MT WHT PLAS W/RCKR SWITCH	EA	6
*	53918	READER LIGHT, WHITE	EA	1
	22710	ELECTRICAL HARDWARE	LA	1
*	1705	WEATHER PROOF RECEPTICLE COVER UN1	EA	1
*	51512	GROUND FAULT RECEPTACLE	EA	1
*	51628	WALL BOX F/GFI (FIBRE)	EA	1
*	9015	COVER PLATE F/GFR	EA	1
*	51743	8 AMP BATTERY CHARGER 110/220V	EA	1
*	274	POWER INLET 30AMP UN10	EA	1
*	275	CORD W/RING 50'(30 AMP)	EA	1
*	13124	ZINC SAVER 100 AMP	EA	1
	13121	EXTERIOR LIGHTS	LA	1
*	31310	LIGHT STEP BLK UN100	EA	3
	31310	C/B CONSOLE & INSTRUMENTS	LA	3
*	38200-A	COMPASS FLUSH MOUNT W/PLUG 24MIN	EA	1
*	4938	ROCKER SWITCH	EA	1
	4730	NAV & ANCHOR LIGHTS	EA	1
*	11393	ANCHOR LIGHTS ANCHOR LIGHT W/BASE UN50	EA	1
*	11503	WIRE COVER	EA EA	1
*	13187	LIGHT POLE STORAGE CLIP UN50	EA EA	1
k	9460	TRANSOM LIGHT UN20	EA EA	l
	2400	AUDIO VISUAL EQUIPMENT	EA	1
k	12162	STEREO SPEAKERS	PR	2
*	12403	DIGITAL STEREO/CASSETTE-UN6	EA	1
	12405	COMMUNICATION EQUIPMENT	EA	1
k	9683	RATCHET MOUNT FOR ANTENNA	EA	1
k	11296	ANTENNA-8' VHF	EA	1 1
¢ .	36766	ECLIPSE VHF RADIO		
k	36766-H		EA	1
k	36766-B	VHF RADIO HARNESS N/C	EA	1
	30 / 00-B	VHF RADIO BRACKET N/C	EA	1
k	24165 4	DEPTH SOUNDER SYSTEM	<del>-</del>	
k	34165-A	TRNSDUCR F/HBL UNIT-ANGLED HOUSING	EA	1
r k	33675	DEPTH SOUNDER (BRKT HD)HMMGBIRD	EA	1
r k	33675-H	HARNESS F/33675/33676 DPTH SNDR	EA	1
	33675-B	BRACKET F/33675 DEPTH SOUNDER	EA	1
k	35227	HOLE COVER FOR TRANSDUCER CABLE	EA	1
k	1021	WIPER ASSEMBLY	<b>-</b> .	_
	1021	WIPER MOTOR—CASE PACK 100EA	EA	1
	11517	WINDSHIELD WIPER SHIM-FL	EA	2
•	1363-A 1364-A	WIPER BLADE H/D 16"	EA	1
	1 4 to // A	WIPER ARM H/D 12.5"	EA	1



ITE NO.		PART DESCRIPTION	U/M	QTY.
		BOAT ELEC WIRING		
*	D39919	PANEL ASSY, 110 DOCKSIDE	EA	1
		CIRCUIT BREAKER PANEL		
1	39919	PANEL, BLANK	EA	1
2	2883	5/8" DOMED HOLE PLUG	EA	2
3	10740	5 AMP BRKR RED HNDL	EA	1
4	10742	15 AMP BRKR RED HNDL	EA	2
5	10743	20 AMP BRKR RED HNDL	EA	1
6	10823	30 AMP DBL POLE BRKR-RED	EA	1
7	11520	2 AMP BREAKER-RED	EA	1
8	11521	POLARITY LIGHT	EA	1
*	11527	BUSS BAR 3 1/2" 5 HOLE	EA	1
*	11531	6-32 X 1/4 PRH BLACK OX/SS	EA	9
9	12869	RIVET BLACK PLS #231-100841-01-2063	EA	4
*	33732	BUSS BAR ASSY 20 PRONG	EA	1
*	13168	SNAP CAP - BLACK	EA	4
*	13169	COUNTERSINK WASHER	EA	4

NOT SHOWN





#### CANVAS SECTION 9



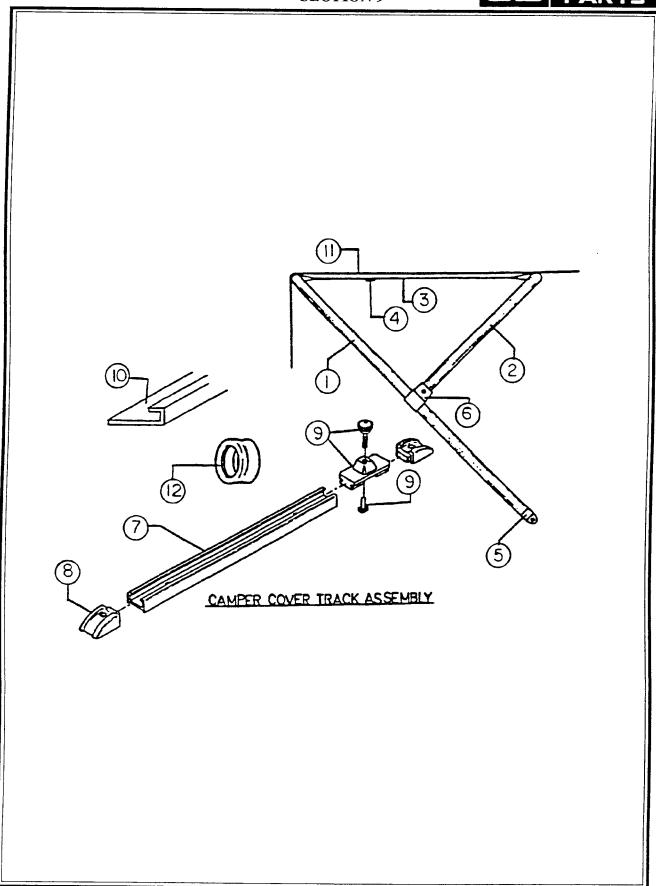
TTE NO		PART DESCRIPTION	U/M	QTY.
		CANVAS ASSEMBLY (DREAM WHITE)		
*	50231	CAMPER BOW ASSY	EA	1
	50451	TOP CANVAS BOWS	LIX	1
1	50231-A	#1 MAIN BOW	EA	1
2	50231-B	#2 BOW	EA	ì
3	50231-C	TOP STRAP	EA	2
*	12293	1" GRAY NYLON WEBBING	FT	31
4	31466	1" TRI-GLIDE BLACK PLAS UN5000	EA	2
5	417	END EYES 7/8 INCH	EA	4
6	418	JAW SLIDES 7/8 INCH	EA	
7	14535	SLIDE TRACK	EA	2 2
8	422	END CAP GUIDES	EA	4
9	424	SLIDER ASSEMBLY	EA	1
10	2379	J-TRACK 1-1/8" 12' UN144	FT	4
11	53020	CAMPER COVER	EA	1
*	53021	W/S COVER	EA	1
*	53022	BRIDGE COVER	EA	ī
		MISC. HARDWARE		-
*	50037	CANVAS - DREAM WHITE	LY	
*	81	X2-10128 DUR FAS BUT	С	
*	82	XB-10224 DUR FAS SKT	Ċ	
*	83	BS-10370 DUR FAS STD	C C	
*	84	BS-10412 DUR FAS EYE	Ċ	
12	11563	SMALL BASE CANVAS SNAP	Ċ	
*	88	BS-78403 COM SEN EYE	C C	
*	89	BS-78505 COM SEN WASH	Č	
*	90	XB-78322 COM SEN 2 HL STD	Č	
*	4330	WHITE VELCRO HOOK	FT	
*	4331	WHITE VELCRO LOOP	FT	
*	NOT CHOWN			

\* NOT SHOWN

NO LONGER AVAILABLE PLEASE CONTACT: LETA'S TOP SHOP (360) 435-3067....OR WWW.LETASTOPSHOP.COM

DRAWING ON FOLLOWING PAGE





# ENGINE ACCESSORIES SECTION 10



ITI NO	EM PART NUMBER	PART DESCRIPTION	U/M	QT
W	4 NUMBER	2222222 A 22222 C 2222		
	0007	SHIFTER & CONTROL CABLE		_
*	9025	SHIFTER LBL-PORT THROT/STBD. SHFT.	EA	2
*	35571	SHIFTER THROTTLE KIT DUAL STATION	EA	1
		STEERING SYSTEM		_
*	16077	16" WHEEL 3/4 TAPER 10 DEG UN5	EA	2 2
*	11958	STEERING HELM ASSY	EA	2
*	11959	90 DEG BEZEL KIT	EA	2
*	11960	20 DEG BEZEL KIT	EA	1
		ENGINE FUEL SYSTEM		
*	11992	FUEL FILL CHROME BRASS UN25	EA	1
*	625	1-1/2FUEL FILL,1 1/2"-50'/RL	FT	9
k	9541	TANK FUEL 102 GL-ST/FL	EA	1
*	623	HOSE, FUEL VENT, 5/8"-250'/RL	FT	10
ķ	1703	GAS TANK VENT UN 100	EA	1
*	32219	GAS FUEL WARNING LABEL-I/O & INBRD	EA	1
		ENGINE VENT SYSTEM		
k	53054	LOUVER-DREAM WHITE	EA	2
k	4486	STBD PUNCHABLE COLLECTOR	EA	1
	4492-A	4" OVAL FLANGE	EA	1
:	7-322-3	FLANGE 3" WHITE PLASTIC (MIN500)	EA	1
	279	HOSE VENT 4" UN-50'	FT	8
:	37208	4" BLOWER UN24	EA	1
:	322	HOSE VENT 3" UN-50'	FT	8
	322	HOSE VENT 5 ON-30	rı	0
		D3.6L BRAVO II		
	51587	PANEL ASSY, LOWER	EA	1
		LOWER GAUGE PANEL		
:	14803	FUEL LEVEL	EA	1
		LOWER SWITCH PANEL		
	3533	13/16 BLK DASH PLUG	EA	1
	10893	SWITCH-SPST OFF-ON	EA	7
	10894	SWITCH SPST-OFF(ON) (HORN)	EA	1
	10895	SWITCH DPDT-16A ON-OFF-ON	EA	1
	32405	SWITCH SPDT-(ON)OFF(ON)	EA	2
	50126-A	PANEL BLANK SWITCH FL DIESEL	EA	1
	51586	PANEL ASSY, UPPER DASH	L/1	•
	31300	UPPER SWITCH PANEL		
	3533	13/16 BLK DASH PLUG	EA	1
	10893	SWITCH-SPST OFF-ON	EA	_
	10893	SWITCH-SPST OFF-ON SWITCH SPST-OFF(ON) (HORN)	EA EA	7 1
		• • • • • • • • • • • • • • • • • • • •		
	10895	SWITCH DPDT-16A ON-OFF-ON	EA	1
	32405	SWITCH SPDT-(ON)OFF(ON)	EA	2
	50126-A	PANEL BLANK SWITCH FL DIESEL	EA	1

# ENGINE ACCESSORIES SECTION 10



,			I-AI	لكليد
NO	EM PART NUMBER	PART DESCRIPTION	U/M	QTY.
3,40	. NUMBER			
1.		ENGINE SYSTEMS		
*	35495	219CI DIESEL W/BRAVO II STERN DRIVE	EA	1
*	51728	18-1/4 X 19 PROP	EA	1
		SHIFTER AND CONTROL CABLES		
*	53545	SHIFT/THROT W/NEUTRAL SAFETY SWITCH	EA	1
*	53546	SHIFT/THROT W/O NEUTRAL SAFETY SWTCH	EA	1
*	1427	25' SUPREME CABLE	EA	1
*	1425	23' SUPREME CABLE	EA	1
*	1424	22' SUPREME CABLE	EA	1
*	1422	20' SUPREME CABLE	EA	1
*	14693	MERC CABLE CONNECTOR KIT	KT	2
		STEERING SYSTEM		_
*	11954	21' (RX-4) STR CABLE	EA	2
*	34093	DUAL STATION STEERING KIT	EA	1
		ENGINE FUEL SYSTEM	<b>1</b> /1	1
*	51647	83 GALLON TANK (DIESEL)	EA	1
*	11994	DIESEL FILL CHROME BRASS	EA	1
*	624	FUEL FEED HOSE, 3/8"	FT	6
*	13370	RACOR 225R FUEL FILTER	EA	1
*	1743	BRS 1/4" FUEL SHUTOFF VALVE	EA EA	;
	1773	ENGINE WATER PICK-UP SYSTEM	EA	1
*	230		1-4-	_ [
*	39575	1-1/4" HARDWALL WATER HOSE	FT	4
*	35976	1-1/4" CLOSE BRASS NIPPLE	EA	1
*	1510	1-1/4" BALL VALVE	EA	1
*		90 DEG TAIL PIECE	EA	1
•	13227	ENGINE PICK UP LABEL	EA	1
*	* 4000	HULL INT LABELS		]
*	14000	NMMA FUEL SYS INSP LABEL	EA	1
		ELECTRICAL HARDWARE		
*	11141	BATTERY BOOT - SMALL	EA	1
*	3727	DUAL BATTERY BOOT	EA	1
		DECK HARDWARE		
*	12776	1" SOUND BOARD	SF	40
*	12777	TAPE F/12776	RL	1
*	13469	WIND-LOCK PLATE	EA	8
		C/B CONSOLE & INSTRUMENTS		-
*	51741	SECOND STATION INSTRUMENT PANEL	EA	1
*	53271	METAL GAUGE BRACKET	EA	1

### ENGINE ACESSORIES SECTION 10



ITE NO		PART DESCRIPTION	U/M	QTY
INU	NUMBER			
		5.7L BRAVO II ENGINE OPTION		
	<b>70.15</b> 0	BOAT ELECTRIC WIRING		
*	50128	PANEL ASSEMBLY, UPPER	EA	1
_	70.4 <b>4</b>	UPPER GAUGE PANEL		
1	50123	PANEL BLANK, INSTRUMENT	EA	1
2	14796-A	TACH, 4-6-8 CYL EURO	EA	1
3	14799	SPEEDOMETER 65 MPH	EA	1
4	14801	OIL PRESSURE (EURO II)	EA	1
5	14802	WATER TEMP (EURO II)	EA	1
6	14804	VOLTMETER (EURO II)	EA	1
7	14808	SMALL BLANK GAUGE	EA	1
		SWITCH PANEL		
*	33407	ENGINE KILL SWITCH	EA	1
*	33407A	KILL SWITCH CAP AND CORD	EA	1
_		UPPER SWITCH PANEL		
8	50606	IGNITION SWITCH FOR SDI/O	EA	1
9	10893	SWITCH-SPST OFF-ON	EA	7
10	10894	SWITCH SPST-OFF(ON) (HORN)	EA	2
11	10895	SWITCH DPDT-16A ON-OFF-ON	EA	1
12	32405	SWITCH SPDT-(ON)OFF(ON)	EA	2
13	50125-A	PANEL BLANK SWITCH FL DIESEL	EA	1
*	50129	PANEL ASSY, LOWER	EA	1
		LOWER GAUGE PANEL		
1	50123	PANEL BLANK, INSTRUMENT	EA	1
2	14796-A	TACH, 4-6-8 CYL EURO	EA	1
3	14799	SPEEDOMETER 65 MPH	EA	1
4	14801	OIL PRESSURE (EURO II)	EA	1
5	14802	WATER TEMP (EURO II)	EA	1
14	14803	FUEL LEVEL (EURO II)	EA	1
6	14804	VOLTMETER (EURO II)	EA	1
		LOWER SWITCH PANEL		
8	50606	IGNITION SWITCH	EA	1
9	10893	SWITCH-SPST OFF-ON	EA	7
10	10894	SWITCH SPST-OFF(ON) (HORN)	EA	2
11	10895	SWITCH DPDT-16A ON-OFF-ON	EA	1
12	32405	SWITCH SPDT-(ON)OFF(ON)	EA	2
13	50126-A	PANEL BLANK SWITCH FL	EA	1
		ENGINE SYSTEMS		
*	34101	5.7L MERC BRAVO II 2.0	EA	1
*	36617	RISER ELBOW KIT	EA	1
*	54201	3" EXHAUST RISER EXTENSION KIT	EA	1
*	13997	PERFECT SEAL #4 SEALING COMPOUND	PT	1
k	02504-1	OIL SENDER DUAL	EA	1
k	02031	TEMP SENDER DUAL 3/8 NPT	EA	1
k	51728	18-1/4" X 19 PROP	EA	1

REFER TO DRAWING ON PAGE 25.

# ENGINE ACCESSORIES SECTION 10



			نم کیس ک	
	EM PART	PART DESCRIPTION	U/M	QTY
N	O. NUMBER			
		SHIFTER & CONTROL CABLE		
*	53545	SHIFT/THROT W/NEUTRAL SAFETY SWITCH	EA	1
*	53546	SHIFT/THROT W/O NEUTRAL SAFETY SWTCH	EA	1
*	1427	25' SUPREME CABLE	EA	1
*	1425	23' SUPREME CABLE	EA	1
*	1424	22' SUPREME CABLE	EA	1
*	1422	20' SUPREME CABLE	EA	1
*	14693	MERC CABLE CONNECTOR KIT	KT	2
		STEERING SYSTEM		
*	11954	21' (RX-4) STR CABLE	EA	2
*	34093	DUAL STATION STEERING KIT	EA	1
		ENGINE FUEL SYSTEM		-
*	624	HOSE, FUEL FEED, 3/8"-250'/RL	FT	3
*	694-EC	3/8BRB X 1/4MIP BRS M ADP	EA	1
		STOPING IT THE BILD WITHDI	LA	1
		7.4L BRAVO II		
		BOAT ELECTRIC WIRING		
*	50128	PANEL ASSEMBLY, UPPER	EA	1
		UPPER GAUGE PANEL	LA	1
1	50123	PANEL BLANK, INSTRUMENT	EA	1
2	14796-A	TACH, 4-6-8 CYL EURO	EA	1 1
3	14799	SPEEDOMETER 65 MPH		
4	14801	OIL PRESSURE (EURO II)	EA	1
5	14802	· · · · · · · · · · · · · · · · · · ·	EA	1
6	14804	WATER TEMP (EURO II)	EA	1
7	14808	VOLTMETER (EURO II)	EA	1
′	14000	SMALL BLANK GAUGE	EA	1
*	33407	SWITCH PANEL		
*	33407A	ENGINE KILL SWITCH	EA	1
	33407A	KILL SWITCH CAP AND CORD	EA	1
0	50000	UPPER SWITCH PANEL		
8	50606	IGNITION SWITCH FOR SDI/O	EA	1
9	10893	SWITCH-SPST OFF-ON	EA	7
10	10894	SWITCH SPST-OFF(ON) (HORN)	EA	2
11	10895	SWITCH DPDT-16A ON-OFF-ON	EA	1
12	32405	SWITCH SPDT-(ON)OFF(ON)	EA	1
13	50125-A	PANEL BLANK SWITCH FL DIESEL	EA	1
*	50129	PANEL ASSY, LOWER	EA	1
		LOWER GAUGE PANEL		
1	50123	PANEL BLANK, INSTRUMENT	EA	1
2	14796-A	TACH, 4-6-8 CYL EURO	EA	1
3	14799	SPEEDOMETER 65 MPH	EA	1
4	14801	OIL PRESSURE (EURO II)	EA	1
5	14802	WATER TEMP (EURO II)	EA	1
14	14803	FUEL LEVEL (EURO II)	EA	1
5	14804	VOLTMETER (EURO II)	EA EA	1
		TODINETER (EURO II)	LA	
k	NOT SHOWN			
		REFER TO DRAWING ON PAGE 25.		ĺ
		20 ZAMATTANG UNI RUE 23.		
				,

#### 2556 FL 1993

# ENGINE ACCESSORIES SECTION 10



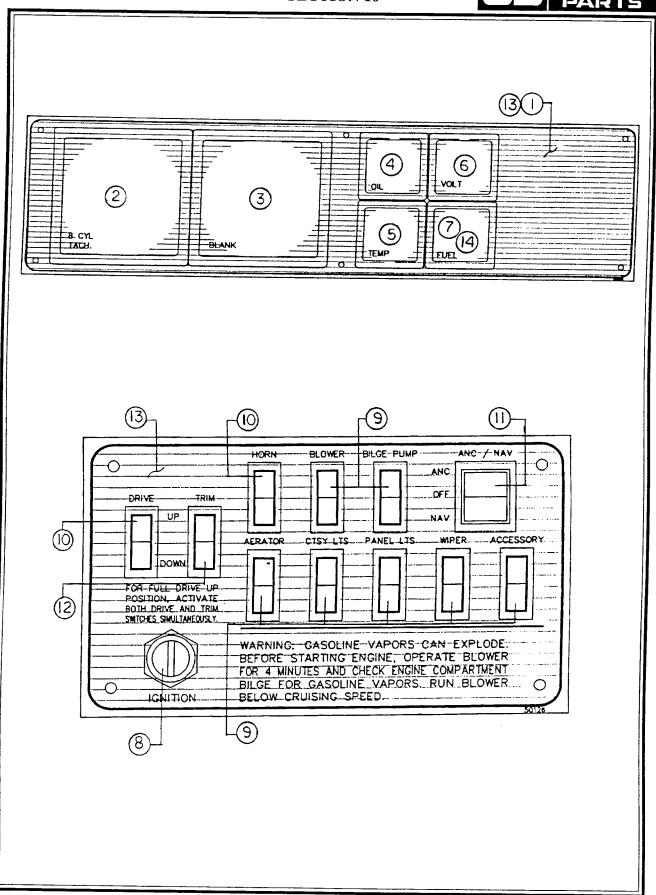
Terror victoria	EM PART	PART DESCRIPTION	U/M	QTY.
NO.	, NUMBER			
Ī		LOWER SWITCH PANEL		
*	50606	IGNITION SWITCH	EA	1
*	10893	SWITCH-SPST OFF-ON	EA	7
*	10894	SWITCH SPST-OFF(ON) (HORN)	EA	2
*	10895	SWITCH DPDT-16A ON-OFF-ON	EA	1
*	32405	SWITCH SPDT-(ON)OFF(ON)	EA	2
*	50126-A	PANEL BLANK SWITCH FL	EA	1
ı.		ENGINE SYSTEMS		
*	34100	300HP-MOD. 330 MERC BRAVO II ENG,SD	EA	1
*	36618	RISER INSTALLATION KIT	EA	1
*	39812	3" RISER KIT F/BRAVO I & II	EA	1
*	13997	PERFECT SEAL #4 SEALING COMPOUND	PT	1
*	34329	17 3/4 X 21 PROP RH	EA	1
*	02504-1	OIL SENDER DUAL	EA	1
*	02031	TEMP SENDER DUAL 3/8 NPT	EA	1
1	• • • •	SHIFTER & CONTROL CABLE		
*	53545	SHIFT/THROT W/NEUTRAL SAFETY SWITCH	EA	1
*	53546	SHIFT/THROT W/O NEUTRAL SAFETY SWTCH	EA	1
*	1427	25' SUPREME CABLE	EA	1
*	1425	23' SUPREME CABLE	EA	1
*	1424	22' SUPREME CABLE	EA	1
*	1422	20' SUPREME CABLE	EA	1
*	14693	MERC CABLE CONNECTOR KIT	KT	2
	*	STEERING SYSTEM		
*	11954	21' (RX-4) STR CABLE	EA	2
*	34903	DUAL STATION STEERING KIT	EA	1
		ENGINE FUEL SYSTEM		
*	624	HOSE,FUEL FEED,3/8"-250'/RL	FT	2
*	694-EC	3/8BRB X 1/4MIP BRS M ADP	EA	1

\* NOT SHOWN

DRAWING ON FOLLOWING PAGE.

### ENGINE ACCESSORIES SECTION 10



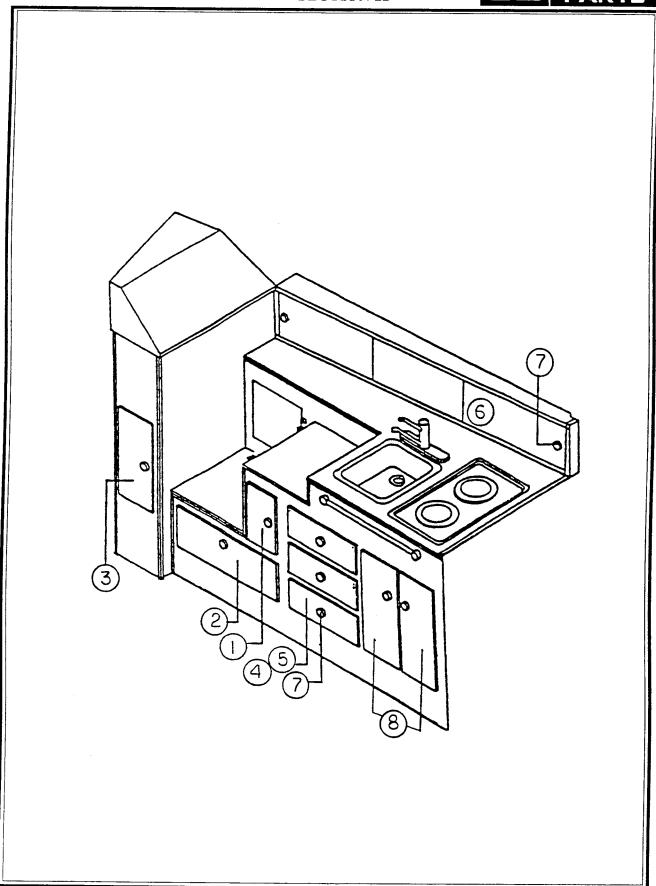


#### MODULES SECTION 11



IT	EM PART	PART DESCRIPTION	U/M	QTY.
NC	). NUMBER			
		HEAD/SHOWER ASSEMBLY		
*	83460	HEAD DOOR	EA	1
*	53333	T-TRIM 11/16" WHITE SAND	FT	29
*	8046	#24 TEAK	FT	3
*	8052	#150 TEAK	FT	10
*	6271	ANTIQUE BRASS HINGE-UN500	EA	2
*	6976	MIRROR 12X20X1/8	EA	1
*	6199	NYLATCH ROLL CATCH W/STKR (PK 250)	EA	1
*	930	RIM LATCH SET-NON KEYS UN10	EA	1
*	35734	LATCH SHIM BLK ABS W/ROVEL CAP	EA	1
*	3669	2X2 CHROME BUTT HINGE-MIN 100	EA	3
*	83461	LOWER VANITY DOOR	EA	1
*	51966	VANITY TRIM RING	EA	1
*	6172	ANTIQUE BRASS HINGE	EA	2
*	1221	#10 NYLON WASHER	C	1
*	35842	RECESSED TP HOLDER	EA	1
*	31841	TOWEL ROD KIT-BEIGE	KT	1
*	36554	TOWEL ROD KIT - WHITE	EA	2
	30334	HANGING LOCKER ASSEMBLY	2	_
*	53333	T-TRIM 11/16" WHITE SAND	FΓ	4
*	8046	#24 TEAK	FT	15
*	6059	1 5/16" DOWEL	LF	3
*	12385	UPPER SEA RAIL-TEAK	FT	10
*	12806-6-20	40"X8" TEAK DOOR - HOLES 6" F/ENDS	EA	1
*	12228	CABNT HINGE W/BLK CAP-1006VZ-UN50	EA	2
*	12239	ANGLE BASEPLATE FOR 1006-VZ-UN50	EA	2
*	6199	NYLATCH ROLL CATCH W/STKR (PK 250)		1
*	31577	BEIGE KNOB FOR CABINET DOORS	EA	1
*	#W1323-35	CLOSET POLE SOCKETS-MIN500	ST	1
*	12806-6-26	18.125 X 38.5" TEAK DOOR	EA	1
	12000-0-20	GALLEY ASSEMBLY	LA	1
1	12806-3-9	10.5X9.5 TEAK DOOR-HOLES 3" F/ENDS	EA	1
2	12806-6-16	10X25.75 TEAK DOOR-HOLES 6" F/ENDS	EA	1
*	12806-3-10	18.5X8.5 TEAK DOOR-HOLES 3" F/ENDS	EA	1
*	8051	#114 TEAK	FT	9
3	12806-0-34	6.5" X 17" TEAK DRAWER FACE	EA	3
<i>3</i> ∗	12228	CABNT HINGE W/BLK CAP-1006VZ-UN50	EA	10
*	12239	ANGLE BASEPLATE FOR 1006-VZ-UN50	EA	10
*	6199	NYLATCH ROLL CATCH W/STKR (PK 250)	EA	8
4	12806-0-34	6.5 X 17 TEAK DRAWER FACE	EA	3
5	8064	GALLEY DRAWER GALLEY DRAWER	EA	3
6	81452	SPICE CABINET SLIDER DOOR	EA	2
7	31577	BEIGE KNOB FOR CABINET DOORS	EA	8
8	12806-3-12	22X9.5 TEAK DOOR-HOLES 3" F/ENDS	EA	2
o *	12385	UPPER SEA RAIL-TEAK	FT	8
*	8047	#26 TEAK	FT	8
*	36276	1/2" WHITE E-LAM PLYWOOD	SF	30
*	NOT SHOWN			
		DRAWING ON FOLLOWING PAGE		
		The second secon		







ITE		PART DESCRIPTION	U/M	QTY.
NO.	. NUMBER			
		EXT DOOR/BULKHEAD ASSY		
1	53732	ALUM BULKHEAD DOOR	EA	1
2	53732-20	LOWER DOOR GLASS	EA	1
3	53732-21	UPPER DOOR GLASS	EA	1
*	9109	YACHT FRONT PANEL VINYL	FT	14
*	52850	5/16 ROUND BUTYL	FT	14
*	36266	AFT BULKHEAD HINGE, 40" S/S	EA	1
4	53787	DOOR LOCK KIT	EA	1
*	53954	3.0" S/S HINGE	EA	3
5	53655	AFT ALUM BULKHEAD	EA	1
*	35903	D-SHAPED SCREW COVER	EA	1
*	53955	HINGE BLOCK	EA	3
*	53956	STRIKE PLATE BLOCK	EA	1
*	39642	CATCH BLOCK	EA	1
*	39620	2-3/4" CABINET HATCH	EA	1
*	38013	DOOR STOP 1"	EA	1
6	53655-20	BULKHEAD GLASS, STBD LOWER	EA	1
7	53655-21	BULKHEAD GLASS, STBD UPPER	EA	1
8	53655-22	BULKHEAD GLASS, PORT LOWER	EA	1
9	53655-23	BULKHEAD GLASS, PORT UPPER	EA	1
*	9109	YACHT FRONT PANEL VINYL	FT	31
*	9415	FOAM EXTRUSION W/BUTYL	RL	1
 		WOOD FOR DOOR MISC.		
10	12806-0-35	22.125X25.625 TEAK PANEL	EA	1
*	334	HINGE FLAT 3/4" AN5024	EA	1
11	11160	SMALL HATCH SUPPORT W/FOOT	EA	1
12	6976	MIRROR 12X20X1/8	EA	1
		MISC WOOD SHOP ASSY'S		
*	8046	#24 TEAK	FT	6
*	7249	1/4" RND BAR SATIN T5 11'	FT	5
*	8044	#11 TEAK	FT	10
*	8052	#150 TEAK	FT	18
*	50043-H	LAMINATE-BLUE NEBULA CTG	SF	3
*	1763	6/4 X 6"&WDR X 6'&LGR TEAK BOARDS	BF	1

# PLUMBING AND FIXTURES SECTION 12



ITE NO		PART DESCRIPTION	U/M	QTY.
		HULL HOSE & FITTINGS		
*	1272	HOSE-3/4" ID X 1" OD	FT	15
		BILGE PUMP SYSTEM - AFT		
*	12528	AUTO FLOAT SWITCH UN24	EA	1
*	52126	BILGE PUMP-1100GPH UN12	EA	1
*	1691	HOSE,BILGE,1 1/8"- 250'/REEL	FT	7
*	8562	THRU HULL,PLASTIC 1 1/8" UN50	EA	1
		FRESH WATER SYSTEM		
*	11993	WATER FILL CHROME BRASS UN25	EA	1
*	1300	DRAIN HOSE 1.5" WHITE VINYL-100'	FT	10
*	13192	1.5" 90D NYLON MALE ADAPTER	EA	1
*	9542	35 GAL WATER TANK-ST/FL	EA	1
*	4P-MP-IN9E	1/2 90D PL IN M ADP	EA	1
*	1271	HOSE WATER 9/16" CLR 200'	FT	10
*	1703	GAS TANK VENT UN 100	EA	1
*	34071	5/8 PLYBUTYLENE PIPE	FT	64
*	51896	STRAIGHT FEMALE ADAPTER	EA	6
*	50912	1/2 FL X 1/2 MPT 90DEGREE ELBOW	EA	2
*	50911	1/2 X 1/2 FL 90 DEG ELBOW	EA	2
*	50915	1/2 X 1/2 X 1/2 FL TEE	EA	5
*	1307	1/2" CHECK VALVE UN1000	EA	1
*	51074	1/2" DRAIN CAP	EA	2
*	39974	FRESH WATER PUMP W/FILTER	ST	1
*	54379	WATER HEATER-6 GAL	EA	1
*	2840	1/4" ID POLY TUBING	FT	2
*	3183	LOOM CLAMP-3/8" PLASTIC	EA	2
*	39057	HOT WATER WARNING LABEL	EA	1
*	1179	WATER PUMP LABEL	EA	1
*	7330	BACKING PLATE-ALUM SWITCH	EA	1
*	2000	ILUM ROCKER SWITCH	EA	1
*	53278	COMBO MIXER FAUCET/SPRAY	EA	1
*	53280	WALL BRACKET F/3280	EA	1
*	53278	COMBO MIXER FAUCET/SPRAY	EA EA	1
*	13120	POTABLE WATER WARNING LABEL	EA EA	1
		TOTABLE WATER WARNING LABEL	EA .	1

#### 2556 FL 1993

# PLUMBING AND FIXTURES SECTION 12



**************************************	M PART	PART DESCRIPTION	U/M	QTY.
NO	. NUMBER			
		MARINE HEAD SYSTEM-AFT		
*	411	3" RND STRAINER PK25	EA	1
*	14486	3/4" BRZN THRU HULL CONN UN25	EA	1
*	14791	3/4" SEACOCK	EA	1
*	31229	3/4" BRBX3/4"MIPT W/1.5" BARB	EA	1
*	1115	SFTWL H2O HOSE 3/4"—400'/RL	FT	10
*	1394	MARINE HEAD	EA	1
*	13706	1-1/2" SANITATION HOSE-50'/RL	FT	17
*	3915-B	WATER/HOLDING TANK-13 GAL	EA	1
*	562-11	MACH J-BOLT 1/4 X 11"	EA	2
*	2816-1	CHROME EYE STRAP	EA	2
*	4P-MP-IN9E	1/2 90D PL IN M ADP	EA	1
*	1271	HOSE WATER 9/16" CLR 200'	FT	4
*	1703	GAS TANK VENT UN 100	EA	1
*	13190	1.5" NYLON STRAIGHT MALE ADAPTER	EA	1
*	13192	1.5" 90D NYLON MALE ADAPTER	EA	1
*	13192	1.5" 90D NYLON MALE ADAPTER	EA	1
*	4278-A	MACERATOR PUMP W/BARB	EA	1
*	12791	1" SANITATION HOSE-50'/RL	FT	3
*	6637	THRU HULL PLAS 1" UN50	EA	1
*	11995	DECK WASTE FITTING BRASS UN25	EA	1
*	13229	HEAD PICK-UP LABEL	EA	1
		SHOWER DRAIN SYSTEM-AFT		
*	8948	SHOWER PUMP DRAIN	EA	1
*	708	THRU HULL PLAS 3/4" UN100	EA	1
*	1272	HOSE-3/4" ID X 1" OD	FT	4
*	7087	3/4 IN X 1/2FIP 90D PL L	EA	1
*	6932	IN-LINE PUMP STRAINER	EA	1
*	1399	1/2" FEMALE COUPLING UN1000	EA	1
*	1306	1/2"X3/8" COUPLING UN1000	EA	1
*	6893	3.0 GPM SHOWER PUMP UN48	EA.	1
*	1306	1/2"X3/8" COUPLING UN1000	EA	1
*	7087	3/4 IN X 1/2FIP 90D PL L	EA	1
*	1272	HOSE-3/4" ID X 1" OD	FT	4
*	5P-FP-IN9E	3/4 90D PL IN F ADP	EA	1
*	708	THRU HULL PLAS 3/4" UN100	EA	1
*	7330	BACKING PLATE-ALUM SWITCH	EA	1
*	2000	ILUM ROCKER SWITCH	EA	1
*	1180	SHOWER PUMP LABEL	EA	1

#### PLUMBING AND FIXTURES SECTION 12



ITI NO	EM PART NUMBER	PART DESCRIPTION	U/M	QTY
		MIDSHIP BILGE PUMP SYS		
*	12528	AUTO FLOAT SWITCH UN24	EA	1
*	3421	500 GPH BILGE PUMP UN30	EA	1
*	1272	HOSE-3/4" ID X 1" OD	FT	8
*	5P-FP-IN9E	3/4 90D PL IN F ADP	EA	1
*	708	THRU HULL PLAS 3/4" UN100	EA	1
		SINK DRAIN SYSTEM		
*	36337	13X15 S/S SK W/3 1/2 DRAIN 6/BX	EA	1
*	36339	3 1/2" WHITE PLAST DRAIN	EA	1
*	1300	DRAIN HOSE 1.5" WHITE VINYL-100'	FT	4
*	13193	ADAPTER, FEMALE, NYLON 1.5" 90 DEG	EA	1
*	709	THRUHULL PLAS 1.5" UN50	EA	1
*	39653	2" S/S SINK STRAINER	EA	1
*	4790-E	DRAIN ELBOW ONLY UN24	EA	1
*	4790-W	DRAIN WASHER UN500	EA	1
*	1272	HOSE-3/4" ID X 1" OD	FT	2
*	5P-FP-IN9E	3/4 90D PL IN F ADP	EA	1
*	708	THRU HULL PLAS 3/4" UN100	EA	1
		DECK DRAIN SYSTEM		
*	8492	THRU-HULL, REV FLANGE 1 1/2" UN50	EA	4
*	13193	ADAPTER, FEMALE, NYLON 1.5" 90 DEG	EA	4
*	1300	DRAIN HOSE 1.5" WHITE VINYL-100'	FT	11
*	11394	T-HULL FITTING,1.5"W/SCUPPER UN50	EA	4
*	1372	THRU HULL 3/4 90 DEG EL UN48	EA	1
*	1115	SFTWL H2O HOSE 3/4"—400'/RL	FT	1
*	5P-FP-IN9E	3/4 90D PL IN F ADP	EA	1
*	708	THRU HULL PLAS 3/4" UN100	EA	1
		COMMAND BRIDGE DRAIN		
*	1272	HOSE - 3/4" ID X 1" OD	FT	10
*	708	THRU HULL PLAS 3/4"	EA	2

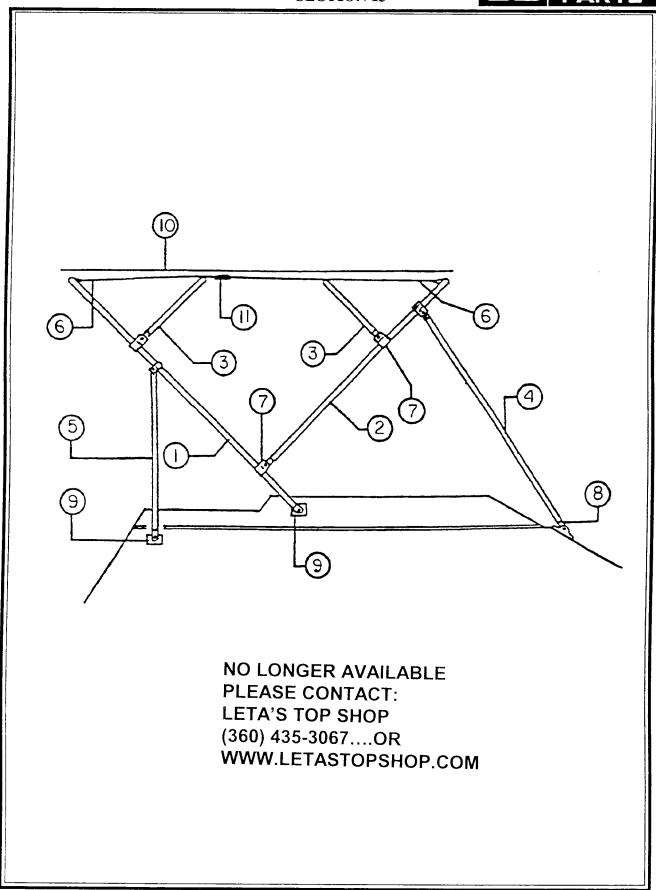
### FACTORY OPTIONS SECTION 13



100000000000	EM PART	PART DESCRIPTION	U/M	QTY
NO	NUMBER			
		AIR COND/HEAT 9000 BTU OPT		
_	274	BOAT ELEC WIRING	~ .	
*	274	POWER INLET 30AMP UN10	EA	1
	36927 65 #5	AIR CONDITIONER SYSTEM FL	KT	1
*	65 #5	3/4" HIGH SPEED PICKUP UN10	EA	1
*	5P-MP-IN9E	3/4 90D PL IN M ADP	EA	1
*	31229	3/4" BRBX3/4"MIPT W/1.5" BARB	EA	3
*	2754	3/4" SEA STRAINER UN1	EA	1
*	1115	SFTWL H2O HOSE 3/4"—400'/RL	FT	5
*	1114	HOSE,WATER 5/8" SOFTWALL—500'/RL	FT	20
*	10743	20 AMP BRKR RED HNDL	EA	1
*	10823	30 AMP DBL POLE BRKR-RED	EA	1
*	11516	WIRE JUMPER KIT-A/C OPT	EA	1
*	13228	AIR COND. WATER PICK-UP LABEL	EA	1
*	275	CORD W/RING 50'(30 AMP)	EA	1
		BIMINI TOP OPTION		
		CANVAS ASSEMBLY		
*	12056	BIMINI TOP BOW ASSY	ST	1
1	12056-A	AFT TOP BOW	EA	1
2	12056-B	FWD TOP BOW	EA	1
3	12056-C	CENTER BOW	EA	1
4	12056-E	FWD BOW BRACE	EA	1
5	12056-F	AFT BOW BRACE	EA	1
6	12056-1	TOP STRAP	EA	1
7	11817	TOP SLIDE/CAP ASSY-1"SS	EA	8
8	14296	ANGLED DECK HINGE/CAP ASSY-1" SS		4
9	11819	DECK HINGE PLATE/CAP-1"SS 4-HOLE		4
*	53058	TOP BOOT(DREAM WHITE)	EA	1
10	53059	BIMINI TOP (DREAM WHITE)	EA	1
11	31466	1" TRI-GLIDE BLACK PLAS UN5000	EA	1
*	12293	1" GRAY NYLON WEBBING	FT	3
		SCREENS OPT		
*	11910	WINDOW SCREENS-FL	ST	1
		WINDOW SCREEN ASSY		
*	13725	SCREEN TRACK-BLACK PVC 12'	FT	10
*	7005	SCREEN SPLINE .155	FT	15
*	9412	1/16X3/8X200' 2-SIDE	FT	33
*	928	SCRN 100X24 18X16.011	LF	6
*	11100	WINDOW KNOB-BLACK PLASTIC	EA	4
*	NOT SHOWN			

DRAWING ON FOLLOWING PAGE





### FACTORY OPTIONS SECTION 13



ITEM PART NO, NUMBER	PART DESCRIPTION	U/M	QTY.
	220V ELECTRICAL CONVERSION		
	BOAT ELEC WIRING		
* E39919	PANEL ASSY, 220 DOCKSIDE	EA	1
	CIRCUIT BREAKER PANEL		
* 2883	5/8" DOMED HOLE PLUG	EA	2
* 10740	5 AMP BRKR RED HNDL	EA	1
* 10741	10 AMP BRKR RED HNDL	EA	3
* 11520	2 AMP BREAKER-RED	EA	1
* 11521	POLARITY LIGHT	EA	1
* 11527	BUSS BAR 3 1/2" 5 HOLE	EA	1
* 11531	6-32 X 1/4 PRH BLACK OX/SS	EA	9
<b>*</b> 12869	RIVET BLACK PLS #231-100841-01-20	EA	4
* 33732	BUSS BAR ASSY 20 PRONG	EA	1
* 35398	15 AMP DBL POLE BRKR RED	EA	1
* 39919	220 DOCKSIDE PANEL BLANK	EA	1
	HULL INT ASSY HARDWARE		
* 34863	ALCHL ELCT STVE W/WOOD TOP 220V/50H	EA	1
* 34859	REFERIGERATOR 220V/50H	EA	1
	ELECTRICAL HARDWARE		
* 34866	CORD W/RING 50'16AMP 220V/50HZ	EA	1
* 34865	POWER INLET 16AMP 220V/50H	EA	1
* 35034	LABEL 220 VAC 50HZ EXPORT	EA	1
* 232	BLANK PLATE UN20	EA	3
* 7090	WALL BOX	EA	1
	FRESH WATER SYSTEM		
* 54472	WATER HEATER 6 GAL 220V	EA	1
± NOTATION 1	WATER HEATER 6 GAL 220V	EA	

#### MANUALS SECTION 16



2556 FL 1993	SECTION 16		PARTS"	
ITEM PART NO. NUMBER	PART DESCRIPTION	U/M QTY.		
* 13374 * 53451 * 52079	MANUALS  MARINCO SHORE POWER HANDBOOK N/C CIERA/TROPHY '93 OWNERS MANUAL NAUTOLEX VINYL CARE AND CLEANING	EA EA EA	1 1 1	
* NOT SHOWN				